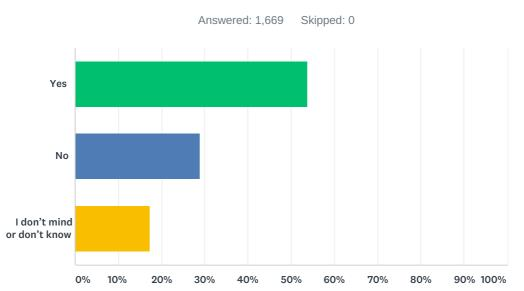


## Q1 Should Chichester have a nightclub?

ANSWER CHOICES	RESPONSES	
Yes	57.64%	962
No	21.39%	357
I don't mind or don't know	20.97%	350
TOTAL		1,669



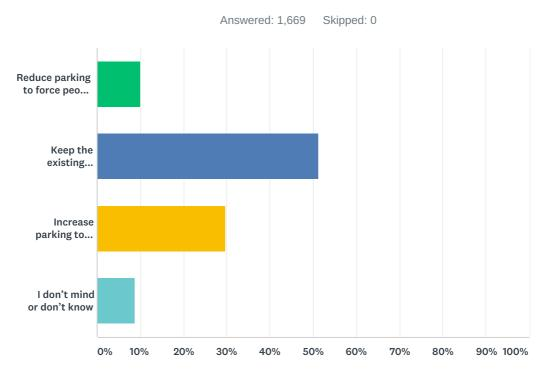
## Q2 Are there too many cafes in the city centre?

ANSWER CHOICES	RESPONSES	
Yes	53.86%	899
No	28.82%	481
I don't mind or don't know	17.32%	289
TOTAL		1,669

#### Chichester City Council – Neighbourhood Plan – Autumn 2019 questionnaire Question 3 results wordcloud

Q3 What is the one thing (if anything) that Chichester needs most as a City? If no suggestions, please type Nothing in the text box

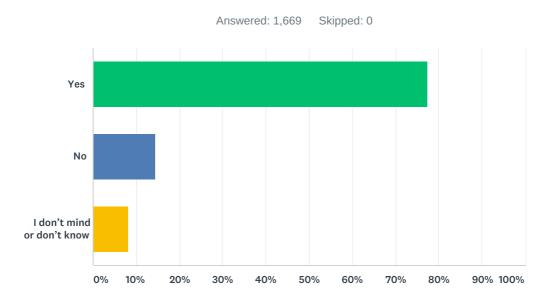
housing pedestrian Northern bypass retailers cafes level crossing area cycle routes ice large lower Cheaper parking go local space rink community make support public transport green space night life bars traffic bigger Live music businesses affordable evening stores town centre entertainment city street high street encourage night club facilities centre bus services music venue A27 young people retail department store Free parking Primark town independent shops Less shops new Nothing reduce Better something nightclub building City car parks Park ride business rates parking cycle lanes centre bypass Independent roads nightlife cycle needs traffic flow events market concert hall restaurants etc indoor House people things Cheaper children venue Fraser place chains affordable clothes shops improved empty shops students Better bus housing decent use Chichester activities club one independent businesses trees small variety shops



## Q4 What level of parking should be provided for the city?

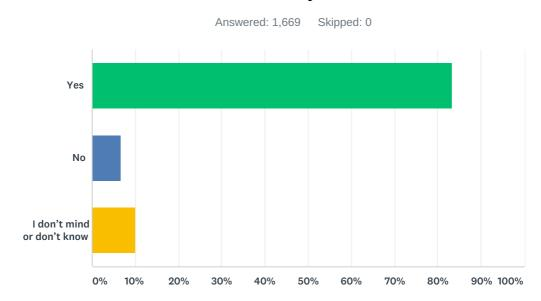
ANSWER CHOICES	RESPONSES	
Reduce parking to force people out of their cars?	10.07%	168
Keep the existing parking to minimise impact on residents and businesses?	51.35%	857
Increase parking to support the growing population?	29.78%	497
I don't mind or don't know	8.81%	147
TOTAL		1,669

#### Q5 Would you support building a road bridge or underpass across the Basin Road rail crossing, so that traffic would not have to queue waiting for train gates to go up?

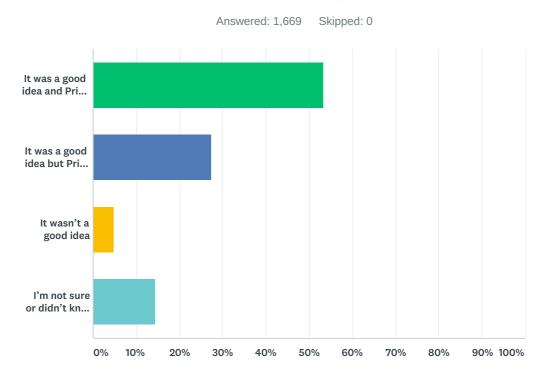


ANSWER CHOICES	RESPONSES	
Yes	77.41%	1,292
No	14.50%	242
I don't mind or don't know	8.09%	135
TOTAL		1,669

## Q6 Would you support more temporary uses or outdoor events within the City?



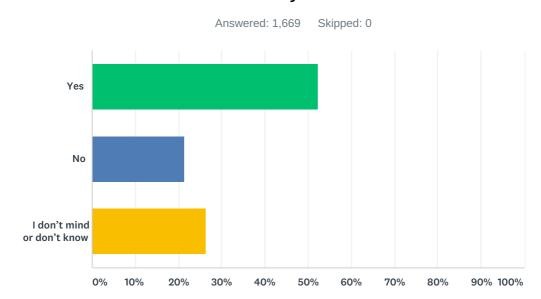
ANSWER CHOICES	RESPONSES	
Yes	83.34%	1,391
No	6.65%	111
I don't mind or don't know	10.01%	167
TOTAL		1,669



## Q7 What did you think about the temporary Christmas ice rink?

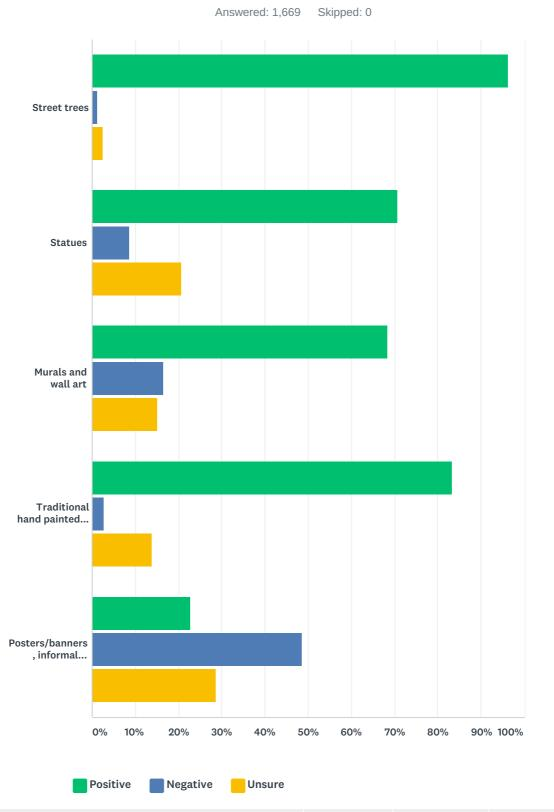
ANSWER CHOICES	RESPONSES	
It was a good idea and Priory Park was the right place for it	53.39%	891
It was a good idea but Priory Park was the wrong place for it	27.32%	456
It wasn't a good idea	4.79%	80
I'm not sure or didn't know there was one	14.50%	242
TOTAL		1,669

## Q8 Is a new conference centre/convention centre a good idea for the City?



ANSWER CHOICES	RESPONSES	
Yes	52.25%	872
No	21.33%	356
I don't mind or don't know	26.42%	441
TOTAL		1,669

## Q9 Are the following positive or negative for the appearance of the city and its surrounds?

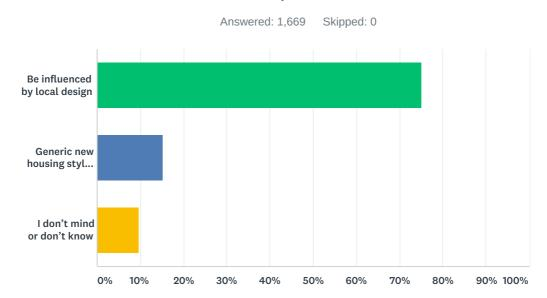


	POSITIVE	NEGATIVE	UNSURE	TOTAL
Street trees	96.17% 1,605	1.26% 21	2.58% 43	1,669
Statues	70.64% 1,179	8.57% 143	20.79% 347	1,669

#### Chichester City Neighbourhood Plan - October 2019

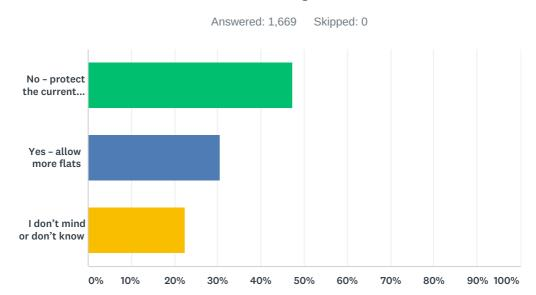
Murals and wall art	68.36%	16.54%	15.10%	
	1,141	276	252	1,669
Traditional hand painted shop signage	83.34%	2.76%	13.90%	
	1,391	46	232	1,669
Posters/banners, informal adverts & for sale/to let signs	22.83%	48.53%	28.64%	
	381	810	478	1,669

# Q10 Should new housing be designed to fit in with Chichester's character and appearance, or are generic "off the peg" houses acceptable?



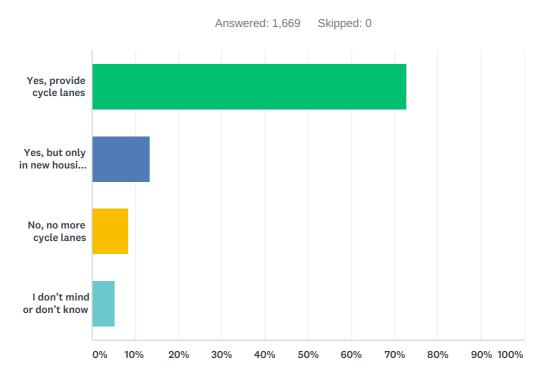
ANSWER CHOICES	RESPONSES	
Be influenced by local design	75.13%	1,254
Generic new housing styles are acceptable	15.34%	256
I don't mind or don't know	9.53%	159
TOTAL		1,669

## Q11 Along the northern entrance to the City, in the Lavant Road area, should sub-division of large houses into smaller flats and houses be encouraged?



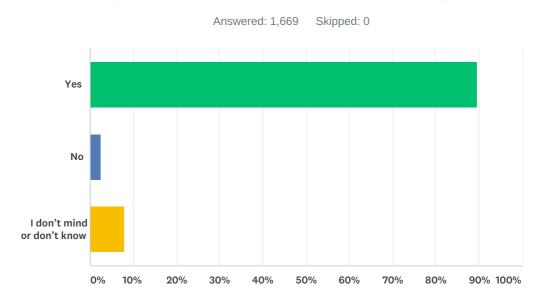
ANSWER CHOICES	RESPONSES	
No – protect the current character and appearance	47.21%	788
Yes – allow more flats	30.50%	509
I don't mind or don't know	22.29%	372
TOTAL		1,669

## Q12 Should there be more cycle lanes provided for new housing areas?



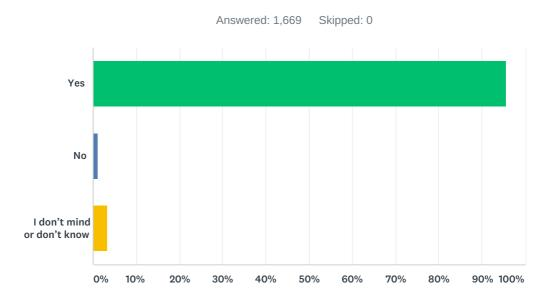
ANSWER CHOICES	RESPONSES	
Yes, provide cycle lanes	72.86%	1,216
Yes, but only in new housing areas	13.36%	223
No, no more cycle lanes	8.45%	141
I don't mind or don't know	5.33%	89
TOTAL		1,669

## Q13 Should new housing have environmentally friendly features e.g. solar panels and electric car recharging points?



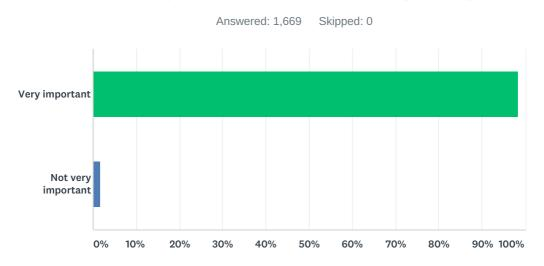
ANSWER CHOICES	RESPONSES	
Yes	89.57%	1,495
No	2.46%	41
I don't mind or don't know	7.97%	133
TOTAL		1,669

## Q14 Would you support a "green network" of trees and green spaces around Chichester?



ANSWER CHOICES	RESPONSES	
Yes	95.63% 1,5	596
No	1.08%	18
I don't mind or don't know	3.30%	55
TOTAL	1,6	669

## Q15 How important are Chichester's public parks?



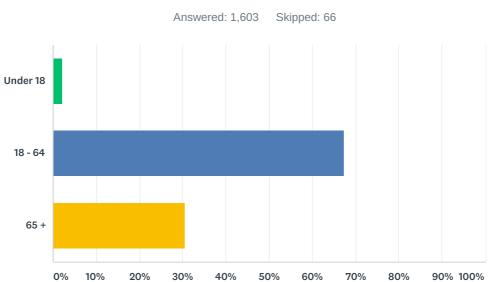
ANSWER CHOICES	RESPONSES	
Very important	98.26%	1,640
Not very important	1.74%	29
TOTAL		1,669

#### Chichester City Council – Neighbourhood Plan – Autumn 2019 questionnaire Question 16 results wordcloud

Q16 What else should we include in our Neighbourhood Plan? If you have no suggestions, please type Nothing in the box

cars bus services green spaces take nightclub help etc consider places small Increase visitors community new developments car parks children new housing facilities A27 old pedestrian schools plan improvements building great make independent shops Reduce businesses public transport s use go events Please Improve park create housing residents city centre live ride cycle lanes areas keep Chichester free city space Nothing especially parking families Better work shops also need roundabouts roads infrastructure young people markets encourage think people look traffic way centre ice rink new priory park cycling one street affordable local trees town less Support centre buses will affordable housing around pavements links green encourage people activities bring provide maintain many free parking stop access

Q17 Age group:

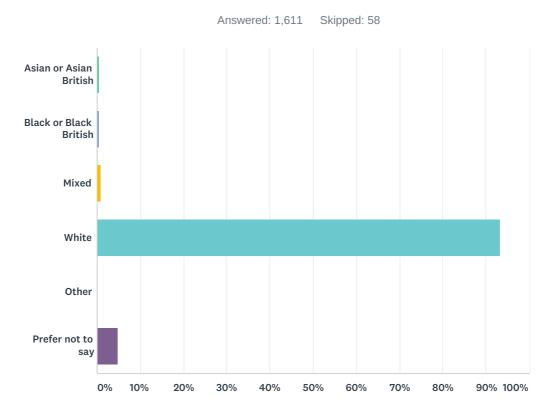


# ANSWER CHOICES RESPONSES Under 18 2.12% 18 - 64 67.44% 65 + 30.44% TOTAL 1,603

#### Answered: 1,624 Skipped: 45 Live in Chichester Work in Chichester Own/run a business in... Student in Chichester Jobseeker in Chichester Visiting Chichester 0% 10% 20% 30% 40% 50% 60% 70% 80% 90% 100%

ANSWER CHOICES	RESPONSES	
Live in Chichester	82.14% 1,3	334
Work in Chichester	29.86%	485
Own/run a business in Chichester	6.71% 1	109
Student in Chichester	13.73% 2	223
Jobseeker in Chichester	0.99%	16
Visiting Chichester	5.42%	88
Total Respondents: 1,624		

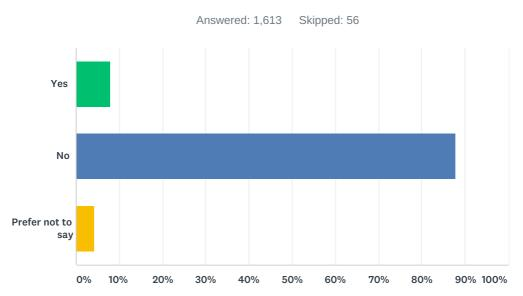
#### Q18 Connection to Chichester - please tick all that apply



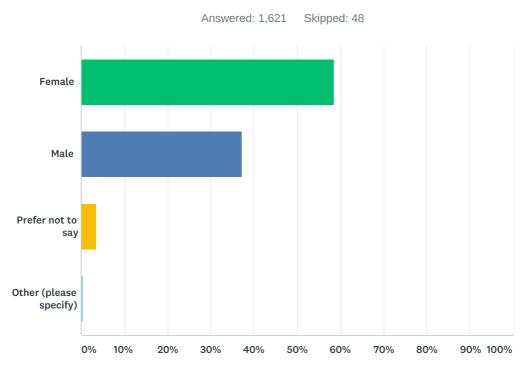
ANSWER CHOICES	RESPONSES	
Asian or Asian British	0.43%	7
Black or Black British	0.50%	8
Mixed	0.74%	12
White	93.23% 1	,502
Other	0.31%	5
Prefer not to say	4.78%	77
TOTAL	1	,611

## Q19 Ethnic origin

## Q20 Do you consider yourself to have a disability?

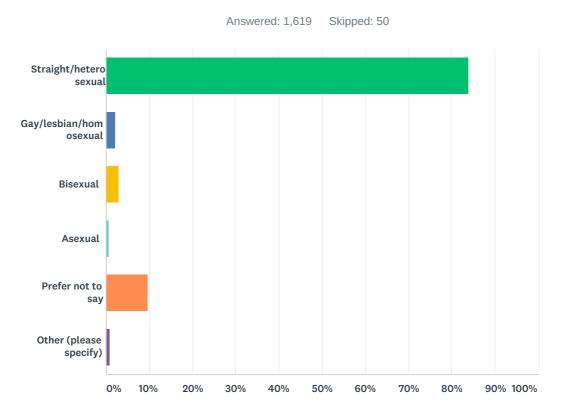


ANSWER CHOICES	RESPONSES	
Yes	7.94%	128
No	87.91%	1,418
Prefer not to say	4.15%	67
TOTAL		1,613



## Q21 Sex/gender:

ANSWER CHOICES	RESPONSES	
Female	58.67%	951
Male	37.32%	605
Prefer not to say	3.64%	59
Other (please specify)	0.37%	6
TOTAL		1,621



ANSWER CHOICES	RESPONSES
Straight/heterosexual	83.88% 1,358
Gay/lesbian/homosexual	2.10% 34
Bisexual	2.90% 47
Asexual	0.68% 11
Prefer not to say	9.64% 156
Other (please specify)	0.80% 13
TOTAL	1,619

## Q22 Sexuality

Q23 If you would like to be contacted for future consultations or updates on the Chichester Neighbourhood Plan, please give your name and e-mail address below. By submitting this information, you are agreeing to Chichester City Council storing your details for the purposes given. This information will not be shared and will be processed in accordance with Chichester City Council's GDPR and Privacy statement:https://chichestercity.gov.uk/terms-conditions/

Answered: 674 Skipped: 995

ANSWER CHOICES	RESPONSES	
Name	99.55%	671
Company	0.00%	0
Address	0.00%	0
Address 2	0.00%	0
City/Town	0.00%	0
State/Province	0.00%	0
ZIP/Postal Code	0.00%	0
Country	0.00%	0
Email Address	98.22%	662
Phone Number	0.00%	0